This fund update was first made publicly available on 15 February 2021.

What is the purpose of this update?

This document tells you how the Salt NZ Dividend Appreciation Fund has performed and what fees were charged. The document will help you to compare the fund with other funds. Salt Investment Funds Limited prepared this update in accordance with the Financial Markets Conduct Act 2013. This information is not audited and may be updated.

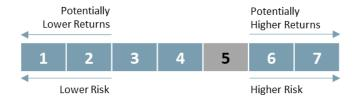
Description of this fund

The Salt NZ Dividend Appreciation Fund targets a portfolio of shares of New Zealand companies that may, in our opinion, pay high and sustainable dividends. A considerable body of robust research suggests that stocks with strong and sustained dividend policies tend to generate higher free cash flow than average and outperform their index benchmarks over time. The strategy is not intended to naively generate the highest possible yield but rather to generate a high and sustainable dividend yield.

Total value of the fund	\$105,795,230
The date the fund started	30 June 2015
Number of investors in the fund	35

What are the risks of investing?

Risk indicator for the Salt NZ Dividend Appreciation Fund



The risk indicator is rated from 1 (low) to 7 (high). The rating reflects how much the value of the fund's assets goes up and down. A higher risk generally means higher potential returns over time, but more ups and downs along the way.

To help you clarify your own attitude to risk, you can seek financial advice or work out your risk profile at www.sorted.org.nz/tools/investor-kickstarter.

Note that even the lowest category does not mean a risk-free investment, and there are other risks that are not captured by this rating.

This risk indicator is not a guarantee of a fund's future performance. The risk indicator is based on the returns data for a five-year period to 31 December 2020. While risk indicators are usually relatively stable, they do shift from time to time. The risk indicator will continue to be updated in future fund updates.

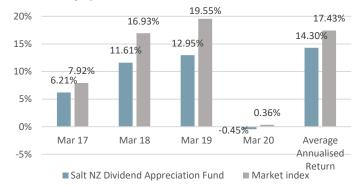
See the product disclosure statement (PDS) for more information about the risks associated with investing in this fund.

How has the fund performed?

	Average over past five years	Past year
Annual return (after deductions for charges and tax)	13.67%	14.47%
Annual return (after deductions for charges but before tax)	14.86%	15.11%
Market index annual return (reflects no deduction for charges and tax)	16.84%	14.62%

The market index is the S&P/NZX 50 Gross (including Imputation Credits) Index. For more information about the market index see the offer register at www.business.govt.nz/disclose.

Annual return graph



This shows the return after fund charges and tax for each year ending 31 March since the fund started. The last bar shows the average annual return since the fund started, up to 31 December 2020.

Important: This does not tell you how the fund will perform in the future.

Returns in this update are after tax at the highest prescribed investor rate (PIR) of tax for an individual New Zealand resident. Your tax may be lower.

What fees are investors charged

Investors in the Salt NZ Dividend Appreciation Fund are charged fund charges. In the year to 31 March 2020, these were:

	% of net asset value
Total fund charges	1.12%
Which are made up of:	1.12%
Total management and administration	
charges	1.12%
Including:	
Manager's basic fee	0.97%
Other management and administration charges	0.15%
Total performance-based fees	0.00%

Investors may also be charged individual action fees for specific actions or decisions (for example, for withdrawing from or switching funds). See the PDS on the offer register at www.business.govt.nz/disclose for more information about those fees.



Example of how this applies to an investor

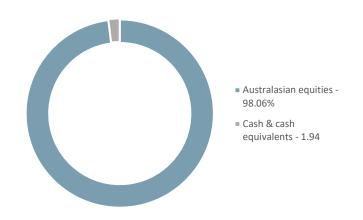
Small differences in fees and charges can have a big impact on your investment over the long term.

Sam had \$10,000 in the fund at the start of the year and did not make any further contributions. At the end of the year, Sam received a return after fund charges were deducted of \$1,511 (that is 15.11% of his initial \$10,000). Sam didn't pay any other charges. This gives Sam a total return after tax of \$1,447 for the year.

What does this fund invest in?

This shows the types of assets that the fund invests in.

Actual investment mix



Target investment mix

Australasian equities	100%
Australasian equities	100/0

Top 10 investments

Name	% of Fund Net Assets	Туре	Country
Fisher & Paykel Healthcare	13.33%	Australasian equities	NZ
Spark New Zealand	9.71%	Australasian equities	NZ
A2 Milk Company	6.44%	Australasian equities	NZ
Auckland International Airport	5.83%	Australasian equities	NZ
Meridian Energy	5.07%	Australasian equities	NZ
Contact Energy	4.82%	Australasian equities	NZ
Infratil	4.44%	Australasian equities	NZ
Tower	4.11%	Australasian equities	NZ
Mainfreight	4.03%	Australasian equities	NZ
Turners Automotive Group	3.75%	Australasian equities	NZ

The top 10 investments make up 61.53% of the net asset value of the fund.

Key personnel

Matthew Goodson	
Current position	Managing Directo
Time in position	7 years & 7 months
Previous position	Portfolio Manager at BT Funds Management (NZ) Limited
Time in position	4 years & 5 months
Paul Harrison	
Current position	Managing Director
Time in position	7 years & 7 months
Previous position	Portfolio Manager at BT Funds Managemen (NZ) Limited
Time in position	5 years
Paul Turnbull	
Current position	Chief Investment Office
Time in position	1 year & 7 month
Previous position	Research Analyst at Jarder
Time in position	6 Years
Tristan Joll	
Current position	Senior Investment Analys
Time in position	1 year & 7 month
Previous position	Director, Equity Research at Jarder
Time in position	3 Year

Further information

Michael Kenealy
Current position

Time in position

Previous position

Time in position

You can also obtain this information, the PDS for the Salt NZ Dividend Appreciation Fund, and some additional information from the offer register at www.business.govt.nz/disclose.

Investment Analyst

6 years & 6 Months

2 years & 2 months

Investment Analyst at Solid Investments